LU003RW-SQ01




ELECTRICAL FEATURES							
LED CHIP	SMD, CREE						
TOTAL LUMEN OUTPUT	240LM Warm White						
DIMMABILITY	NO						
POWER	3W						
POWER SUPPLY	220 - 240V AC, 50 - 60Hz						
BEAM ANGLE	130°						
LIFE SPAN	>40,000						
CRI	>80						
AVAILABLE COLOR TEMPERATURE							

,			-			<u> </u>		·	
	MECHANICAL FEATURES								
]	PACKING SIZE L X W X H	INSTALLATION	SLEEVE MATERIAL	WEIGHT	PROTECTION	FINISH	DIFFUSER	BODY MATERIAL	
]	150x150x80mm	Recessed into Wall	PVC	0.48kg	IP54	Textured Gray	Tempered Glass	Die Casting Aluminum	

PRODUCT IMAGE

2D LAYOUT





APPLICATION PHOTO

4000

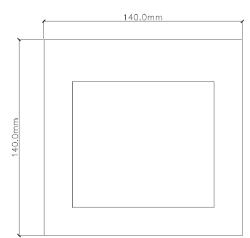
3000

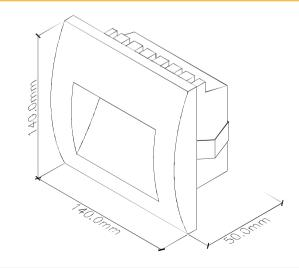


5000

IP54









GENERAL FEATURES

Glare-free illumination.

2700

Ideal for indoor / outdoor applications.

Includes a connection kit for ground installation.

Weather resistant design.

3 years warranty.