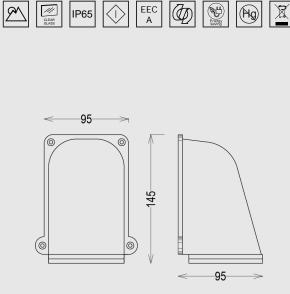
## **LUMR16WUDL-BR01**



#### **GU10 LAMP BASED SURFACE MOUNTED WALL LIGHT FIXTURE**





### **Description**

Salana is our cast brass surface mounted wall light that can be used for both applications of outdoor and indoor. A cast brass construction designed for durability that combines the benefits of a compact downlight with the beauty and functionality of an outdoor wall light.

Salana has the feature of dimming as per order for architectural lighting purposes with GU10 phase dimmable lamps. This fixture is ideal for outdoor applications such as walls, entrances or pergola. Electric power connection is by a 220-volt internal connector block existing at the base of the light.

#### **Color Finish**



#### **Electrical Features**

Lamp Base	GU10		
Class	I		
Dimmability	Depends on lamp		
Power 7W LED lamp included			
* Control is on/off (phase dimming is an option as per order)			

### **Mechanical Features**

Installation	Wall Mounted / Pergola / Column
Body Material	Solid Brass
Diffuser	Clear Glass
IP rating	IP65
Weight	Net wt. 1.1 kg
Dimension	As per drawing

#### PRODUCT ORDER INFORMATION

Art. No.	Lamp Base	Color Finish	Body Material	IP Rating
LUMR16WUDL-BR01	GU10	Antique Brass	Brass	IP65

# **LUMR16WUDL-BR01**



# **Lamp Option**

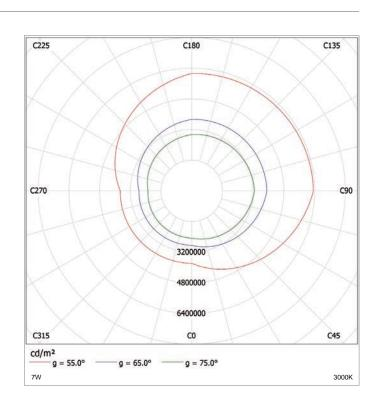


Lamp base	GU10
Lumen	560lm
Diffuser	PMMA Lens
Weight	0.085 kg
Dimensions	D 50mm x H 60mm

#### LAMP ORDER INFORMATION

Art. No.	Wattage (W)	Input (V)	Beam Angle	Color Temperature (CCT)	CRI	IP Rating
01500132704506		2201/ A.C	45°	2700K	90	IP65
01500133004506				3000K		
01500134004506		ZZUV AC		4000K		
01500135504506				5500K		

# **Lamp Distribution**




# LUMR16WUDL-BR01



### **Accessories**





Project : One & Only Royal Mirage, Dubai